LUI									Schoo	l code				
Schoo	l nam	e												
Given	name	:/s									Attach	-		
Famil	y nam	e								barco	ode ID	label	here	
Exte	rnal	asse	ssme	ent					Book		of [book	s used
						Questi	on an	id res	spon	se bo	ook			

German

Time allowed

- Perusal time 5 minutes
- Working time 120 minutes

General instructions

- Answer all questions in this question and response book.
- Write using black or blue pen.
- Respond in paragraphs consisting of full sentences.
- Planning paper will not be marked.

Section 1 (15 marks)

- 2 short response questions
- Respond in German

Section 2 (14 marks)

- 3 short response questions
- Respond in English

Section 3 (21 marks)

- 1 extended response question
- Respond in German




DO NOT WRITE ON THIS PAGE THIS PAGE WILL NOT BE MARKED

Section 1

Instructions

- Listen to Stimulus 1, which is an audio text.
- If you need more space for a response, use the additional pages at the back of this book.
 - On the additional pages, write the question number you are responding to.
 - Cancel any incorrect response by ruling a single diagonal line through your work.
 - Write the page number of your alternative/additional response, i.e. See page ...
 - If you do not do this, your original response will be marked.
- This section has two questions and is worth 15 marks.
- Respond in German.

Determine the purpose of Stimulus 1. Justify your response with two examples from the stimulus.							




Section 2


Instructions

- This section has three questions and is worth 14 marks.
- Respond in **English**.

QUESTION 3	(6 marks)
VOLUE TOTAL	(0 111661 110)

To what extent has the experience in Stimulus 2 in the stimulus book been a positive one for Michael? Justify your response by providing five examples from the stimulus.						





Section 3

Instructions

- This section has one question and is worth 21 marks.
- Respond in 200–300 words.
- Respond in German.


QUESTION 6 (21 marks)

An Austrian company has developed an application enabling young German-speaking job seekers to find work while on their gap year. Applicants like yourself must write a personal statement addressing their suitability for potential employers.


In your personal statement, you must address the following:


- Beschreibe dich, deine Stärken und Schwächen und wie diese deinem zukünftigen Job helfen können.
- Welche Fähigkeiten kannst du deinem Arbeitgeber bieten?


benutzen?			





END OF PAP	FD	













© State of Queensland (QCAA) 2020

Licence: https://creativecommons.org/licenses/by/4.0 | Copyright notice: www.qcaa.qld.edu.au/copyright — lists the full terms and conditions, which specify certain exceptions to the licence. | Attribution: © State of Queensland (QCAA) 2020