	=
	5
	2
	F
	2
	ď
	5
	4
	10.
e	Ξ
	b
β	-
	135
P	-
	$\overline{}$
	3
	75
	Ľ
C	Ξ
	<u>_</u>
Я	
	100
	-
	Ē
9	e
	ē
	<u></u>
	e
	med of
	med of
	mmed of
	mmed of
	trimmed of
	n trimmed of
	an trimmed of
	on trimmed of
	an trimmed of
	argin frimmed of
	on trimmed of
	margin frimmed of
	largin frimmed of
	margin frimmed of
	margin frimmed of
	margin frimmed of
	e — margin trimmed of
	ne — margin trimmed of
	one — margin trimmed of
	ne — margin trimmed of
	zone — margin trimmed of
	one — margin trimmed of
	zone — margin trimmed of
	ar zone — margin trimmed of
	r zone — margin frimmed oi

LUI								School code			
Schoo	ol nam	e									
Given	name	e/s							Attach you		
Famil	y nam	ie						barco	ode ID labe	el here	
Exte	rnal	asse	ssme	nt 20)24			Book	of	book	s used
									Respo	nse b	ook

English SEE

SEE 1

Time allowed

- Planning time 25 minutes
- Working time 180 minutes

General instructions

- Answer all questions in this response book.
- Write using black or blue pen.
- Respond in paragraphs consisting of full sentences.
- Planning paper will not be marked.

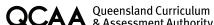
Section 1 (45 marks)

- 1 extended response question
- Respond in 800–1000 words

Section 2 (45 marks)

- 1 extended response question
- Respond in 500–700 words





DO NOT WRITE ON THIS PAGE THIS PAGE WILL NOT BE MARKED

Section 1

Instructions

- Select one text pair.
- Select **one** question from the question book.
- Indicate the text pair and question you have selected by filling in the bubbles on the next page completely.
- If you change your mind or make a mistake, draw a cross through the bubble you wish to change and fill in the new bubble completely.

Example:




• Cancel any incorrect response by drawing a line through your work. If you do not do this, your original response will be marked.


DO NOT WRITE ON THIS PAGE

THIS PAGE WILL NOT BE MARKED


he Australian Dream and	Black Diggers and Growing up	The Appleton Ladies' Potato
alking to My Country	Asian in Australia	Race and The King's Speech
	\circ	\circ
l in the bubble to indicate the o	question you have selected.	
b) 🔾		














Section 2

Instructions

- Select **one** question from the question book.
- Indicate the question you have selected by filling in the bubble completely.
- If you change your mind or make a mistake, draw a cross through the bubble you wish to change and fill in the new bubble completely.


Example:




Fill in the bubble to indicate the question you have selected.

a) (b) ()	











© State of Queensland (QCAA) 2024

 $\label{licence:https://creativecommons.org/licenses/by/4.0 | Copyright notice: www.qcaa.qld.edu.au/copyright — lists the full terms and conditions, which specify certain exceptions to the licence. | Attribution: © State of Queensland (QCAA) 2024$